Mid-Power Multichannel Series

3 x 200Watt 3 Ohm Class D Audio Amplifier Board - T-AMP (AA-AB35281)



Key Features:

Output Power

200W@3Ohm 36V DC THD+N 10% 160W@3Ohm 36V DC THD+N 1%

- Active Indicator
- Overcurrent Protection
- Overtemperature Protection
- Optimized Heatsink Design
- 4-screw Easy Installation
- Weight: 680g/1.50 lbs (±10%)
- Size: 6.00 x 4.50 x 1.48 inches

Distributors:





All these boards are per-tested with our power supply solution to comply with FCC and CE. For all customers who need those information, please contact our distributor or Sure Electronics. RoHS compliant will need an MOQ of 1000pcs per order.

Ready for:

F© (€ RoHS

Contact info Email:

info@sure-electronics.com

0.00

0-100Hz,200-1000Hz,2K-10KHz,20KHz = 1KHz,VDD = 36V,Pout = 10W,

3Ω,BW = 22Hz -22KHz



Electrical Specifications

Specifications typical @ +25°C, powered by 36V DC, unless otherwise noted. Specifications subject to change without notice.

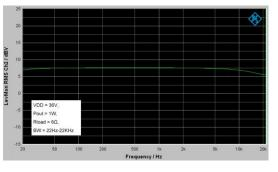
Parameter	Conditions	Min.	Тур.	Max.	Units
Power Supply	-	24	36	-	VDC
Idle Power	SD Floating, FAN ON	-	13	16	W
Idle Power	SD Floating, FAN OFF	-	10.2	13	W
Standby Power	SD Connected to GND, FAN OFF	-	0.68	2	W
Maximum Current	600W @ 30hm	-	18.1	-	A
Efficiency	200W @ 30hm	89	-	94	%
Minimum Load Impedance	-	-	2.5	-	Ω
Switching Frequency	SD Floating	-	711	-	KHz
Fan Active @ Temperature	-	-	50	-	°C

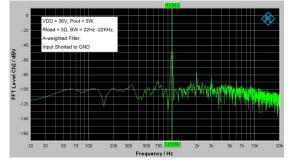
Audio Performance


Specifications typical @ +25°C, powered by 36V DC, unless otherwise noted. Specifications subject to change without notice.

Parameter	Conditions	Min.	Тур.	Max.	Units
Gain	-	28.5	30.5	32.5	dB
Input Sensitivity(RMS)	@3Ω, 200W,1KHz	-	722	-	mV
Input Impedance	-	-	33	-	KΩ
Output Dower	@3Ω THD+N 1%	-	160	-	W
Output Power	@3Ω THD+N 10%	-	200	-	W
Bandwidth @ ±3dB	@3Ω	20	-	20K	Hz
THD	@3Ω, 1W, 1KHz	-	0.004	-	%
	@3Ω, 10W, 1KHz	-	0.006	-	%
Output Noise Level	A-weighting, Input Connected to GND	-	223	-	μV
SNR	160W @3Ω THD+N 1%	-	93	-	dB

Typical Performance Graphs







All parameters were tested with Rohde & Schwarz UPV audio analyzer (AES17 filter enabled) and Audio Precision AUX0025 filter. For authorized distributors and OEM customers who need more detailed performance graphs and parameter settings, please send an inquiry e-mail to us. (Not available for retail customers)

Model Selection Guide

Model Number	Output Power	Power Supply Range	Typical Load	Amplifier IC	Dimensions
AA-AB35281	3 X 200Watt	DC 24-36V	3Ω	T-AMP	6"X4.5"
AA-AB33184	4 X 100Watt	DC 14V-36V	6Ω	TDA7498	6"X4.5"
AA-AB33182	4 X 100Watt	DC 15-27V	4Ω	T-AMP	6"X4.5"
AA-AB34181	6 X 100Watt	DC 14V-36V	6Ω	TDA7498	6"X4.5"

7. Suggested power supply solution:

Mean Well MW 36V 16.6A 600W AC/DC Switching Power Supply SE-600-36 UL/CUL (PS-SP11189)

If you have other power supply requirements, please feel free to contact us.

Notes:

1. The output power is rated at the condition THD+N 10%,1kHz sine wave.

2. All amplifier boards don't employ power supply reverse polarity protection. Stresses beyond the power supply range maximum ratings may cause permanent damage.

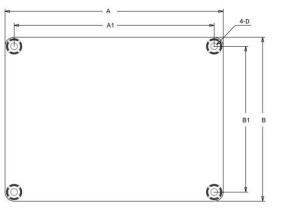
3. None typical load may cause rating power reduction.

4. Dimensions mean length and width of PCB only, excluding excessive part out of the PCB outline.

5. All parameters were tested with Rohde & Schwarz UPV audio analyzer (AES17 filter enabled) and AP AUX0025 filter. Linear Power Supply units were used for testing.

6. Sure Electronics promises all standard products life cycle more than 5 years. Sure Electronics reserves the right to update the version without notice. All the products sent to retail customers are the latest version. We will provide back-to-order service (100 Pieces MOQ needed) for our distributors in 5 years.

Mechanical Dimensions

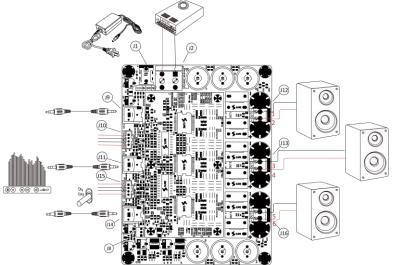


	А	A1	В	B1	D
Dimensions	(inch/mm)	(inch/mm)	(inch/mm)	(inch/mm)	(inch/mm)
	6.00/152.40	5.60/142.24	4.50/114.3	4.10/104.14	0.15/3.8

Notes:

· All dimensions are typical in inches/mm • Tolerance $x.xx = \pm 0.02(\pm 0.50)$ Height: AA-AB33184, AA-AB33182: 1.30inch/33.02mm AA-AB35281: 1.48inch/37.60mm AA-AB34181: 1.53inch/38.90mm

Connections



Power Supply Connector:J1 DC Jack 5.5mm/2.5mm

J2 Terminal Block RJ128 (optional)

Pin	Function
	GND
•	VCC

Speaker Output Connector:

 J12, J13, J16 Terminal Block **RJ128**

	Pin	Function
14.0	1	OUT1 -
J12	2	OUT1 +
J13	3	OUT2 -
313	4	OUT2 +
J16	5	OUT3 -
	6	OUT3 +

Fan Control Connector: J8 2510 3pin

Audio Input Connector:

J9, J11, J14 RCA Jack J10,J15 Fastfit JR Header (optional)

	Pin	Function
		CH1
14.0	•	GND
J10	•	GND
	٠	CH2
		CH3
J15	•	GND
	•	GND
	•	SD



Sure Electronics Make Your Audio Application Simple!

NO.9, Weidi Road, Xianlin University City, Qixia District, Nanjing, Jiangsu Province, P.R.C

www.sure-electronics.com www.wondom.com

Mail: store@sure-electronics.com Skype: surewebstore